HARNESSING THE POWER OF DATA TO TRANSFORM CARE HENDERSON HEALTH CARE

Cheryl Brown, CEO

Darcy Ost, RN, BSN, Performance Improvement, Education, Safety, and Risk

OBJECTIVES

- Identify challenges in improving clinical outcomes
- Define how to extract relevant and accurate data from different data sources
- Identify tools and strategies for improving clinical outcomes

HENDERSON, NEBRASKA







HENDERSON HEALTH CARE SERVICES



- 13 bed CAH
- 2 Rural Health Clinics
- 40 bed LTC
- 12 bed ALF

HENDERSON HEALTH CARE SERVICES

- Average daily census of 3.0
- Average 25 surgeries per month
- 55 ER visits per month
- 3 deliveries per month
- Average 900 clinic visits per month
- Average of 185 Specialty clinic visits per month



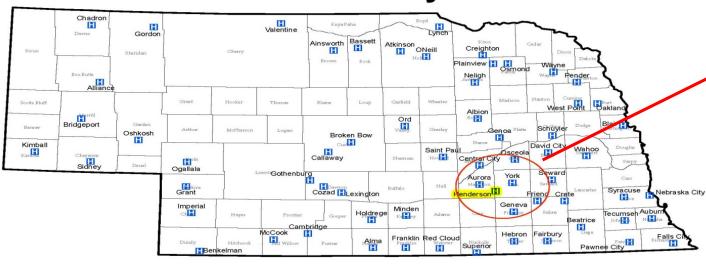
HENDERSON HEALTH CARE SERVICES

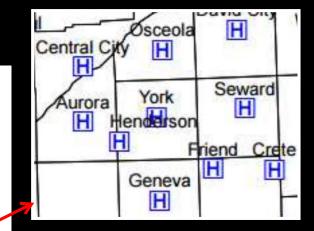
Care Close To Home Employ 2 MD's, and 3 PA's



- Specialty Clinics
 - Orthopedics
 - General Surgery
 - Cardiology
 - Pulmonology
 - Podiatry
 - Oncology
 - Neurosurgery
 - ENT
 - OB/GYN
 - Allergy/Asthma
 - Urology

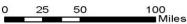
Nebraska Critical Access Hospitals 64 as of February 2018





Critical Access Hospital

Source: Health Professions Tracking Service | Office of Community and Rural Health | Acute Care Facilities Section Date: February 2018 Location: K:Rural Health Intern\Critical Access Hospitals\CAH 2018



Cartography: Andy Pedley | Community and Regional Planning Intern | DHHS For: Thomas Rauner | Primary Care Office Director thomas.rauner@nebraska.gov | 402-471-0148

OUR INITIAL CHALLENGES

• Lack of Integrated EHR

Process of Data Collection





EHR IMPLEMENTATION

- Selected a universal platform within the organization
- Identified shortfalls

DATA ANALYTICS PARTNERSHIP

- Investment in Technology
- Customize reports

WHAT FEELS LIKE THE END IS OFTEN THE BEGINNING.

portinge-

CLINICAL IMPROVEMENT TEAM

- Defined roles and responsibilities; provide education
- Utilized team members strengths, knowledge, and resources



INITIAL QUALITY MEASURES/BENCHMARKS

- Physician Scorecards
- Poorly Controlled Diabetes (A1c >9)
- Overuse of Neuroimaging
- Osteoporosis Screening in Women
- Influenza vaccination
- Controlling Hypertension
- COPD Spirometry Evaluation
- Colorectal Cancer Screening

PROVIDER ENGAGEMENT



PROVIDER SCORECARDS

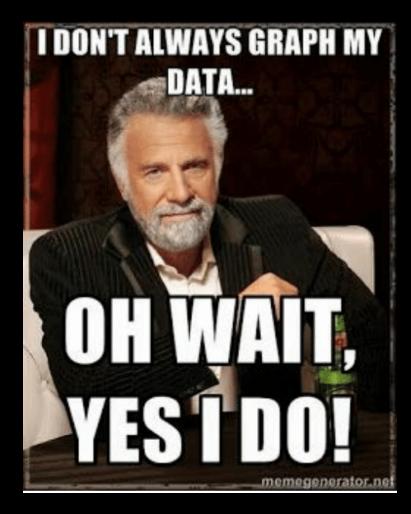
Diabetes 🦊		Osteoporosis 个		Influenza 个		Hypertension 个		COPD-Spirometry ↑		Breast Cancer 个		Colon Cancer 个	
Nov-17	Sep-19	Nov-17	Sep-19	Nov-17	Sep-19	Nov-17	Sep-19	Nov-17	Sep-19	Jun-18	Sep-19	Dec-17	Sep-19
19%	3%	38%	90%	38%	43%	55%	62%	53%	90%	64%	84%	21%	58%
14%	7%	31%	88%	42%	41%	90%	68%	36%	97%	45%	74%	24%	54%
29%	6%	50%	86%	28%	36%	43%	67%	50%	100%	38%	72%	30%	42%
7%	6%	28%	86%	41%	41%	83%	61%	26%	84%	42%	73%	20%	54%
na	0%	na	80%	na	na	na	54%	na	100%	na	61%	na	59%

GAP REPORTS AND ACTION PLANS

- Data overload
- Validate data
- Identified our missed opportunities/ Heightened our awareness of service capture potential
- Created specific tasks lists
- Set goals and objectives

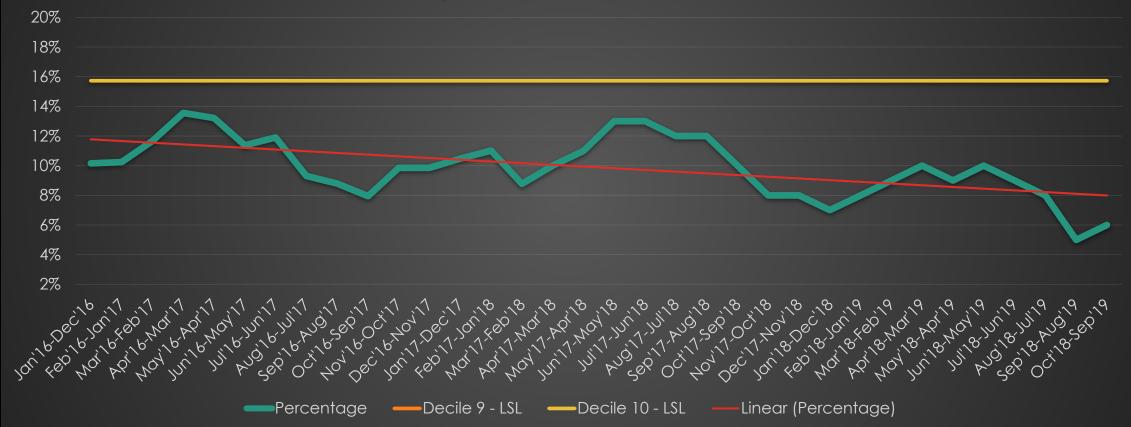


OUR RESULTS ARE IN...



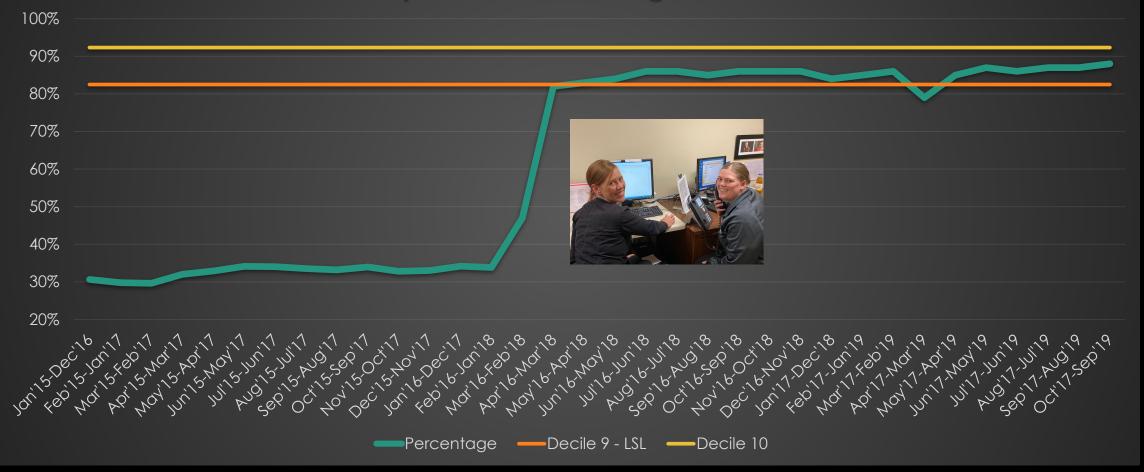
UNCONTROLLED DIABETES





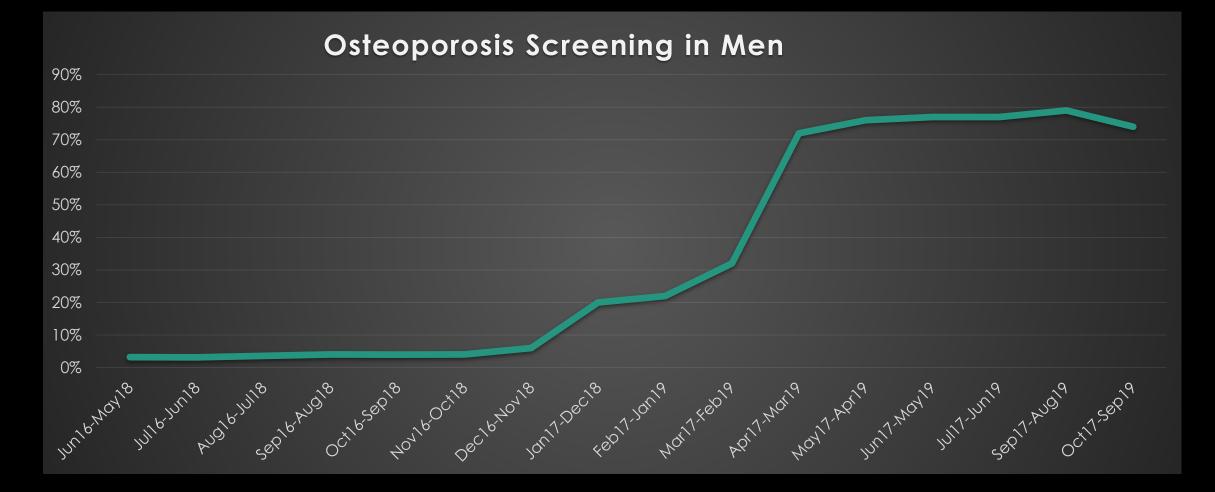
OSTEOPOROSIS SCREENING FOR WOMEN

Osteoporosis Screening in Women



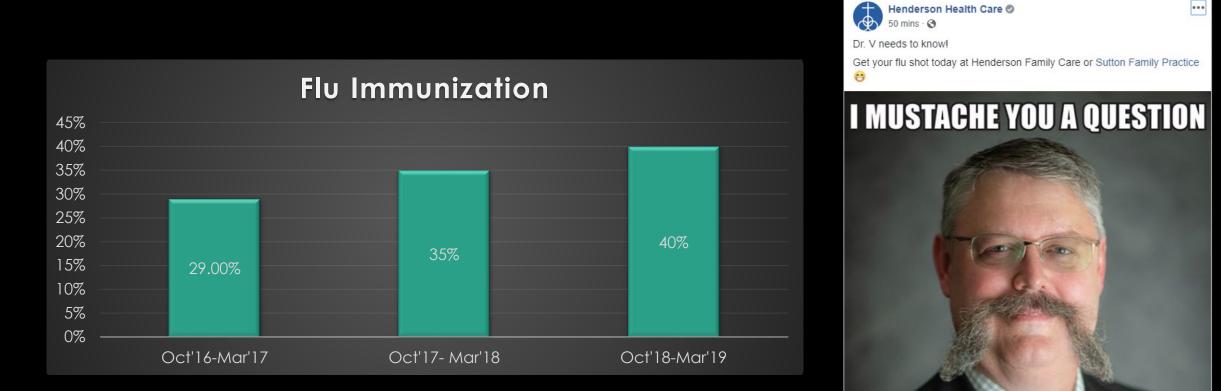


OSTEOPOROSIS SCREENING FOR MEN



INFLUENZA VACCINATION

HAVE YOU GOTTEN YOUR FLU SHOT YET?

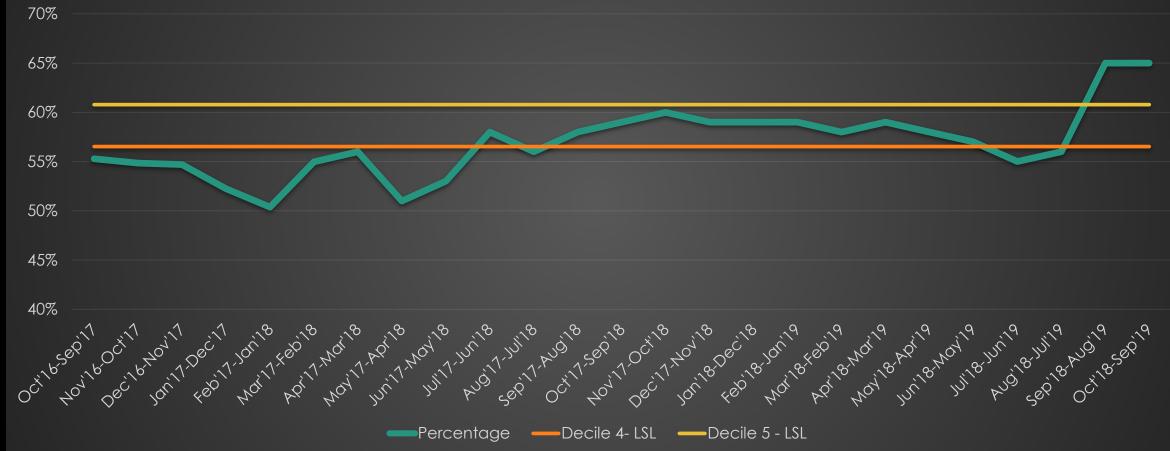


Nama	Date:			
Date of Birth: AGE:	Insurance:			
Check Height:	Check smoking status each visit*****			
Immunizations due: **children- check NESIIS***	Lab Needed:			
Prevnar (give 1 st) age 65+	Hemoglobin AIC(Q3 months/DM)			
Pneumovax (Give 1 full year after prevnar) age 65+	CMP/BMP(Q 6 months/DM/HTN/Diuretics)			
Shingrix -age 50+	PSA(yearly screening- age 50+)			
Influenza Tdap	TSH			
Hep B	Free T4(Thyroxine)			
Hep A	Spot microalbumin/creaturine (yearly for DM)			
Gardisil	Lipid Panel(yearly: unless meds adjusted)			
Tests:	Vitamin D (prior auth if insured-not medicare0			
Mammo (yearly age 40-75)	Other lab:			
Dexa -W-(age 65 and up-Q 2 years) Men over 70	Other:			
HCM/Annual px: Male or Female	Prolia/Reclast orders			
Last Pap(females):	Medicare Wellness Exam: Welcome Initial Subsequer			
Eye Exam(DM-yearly)	Depression Assessment:			
Foot exam(DM- each time)	Fall Risk Assessment			
Low dose lung CT(age 55-77-30 pack history, no s/s, smoker or quit in last 15 years)	Mini-Mental Exam			
Colonoscopy or Cologuard(age 50-75)	Pain Contract Compliance Visit: Due for drug screen			
	Transition of Care Date:			
Other tests:	Chronic Care Management Visit			
PFT (if diagnosis of COPD or smoker)	Notes			
CXR (pre-op within 6 months of surgery as if indicated)				
EKG (pre-op if over 50- within 6 mon. of surgery)				



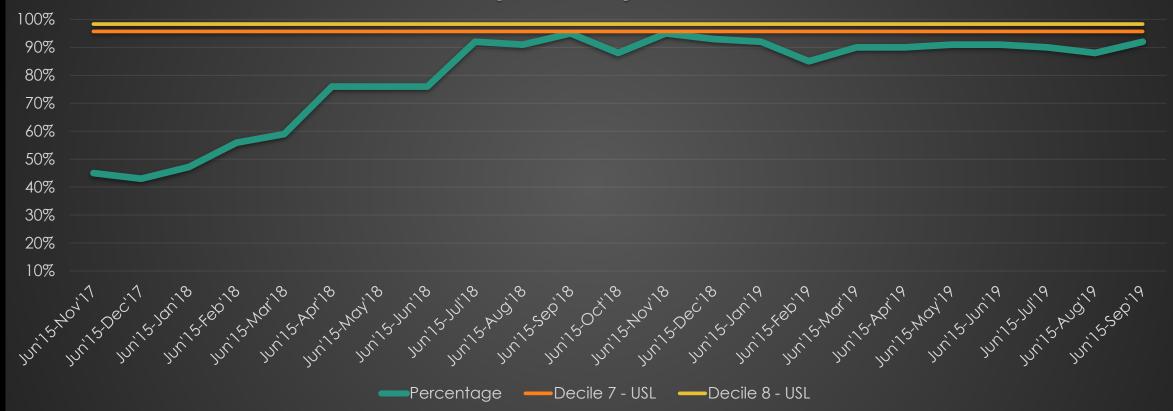
HYPERTENSION





COPD-SPIROMETRY EVALUATION

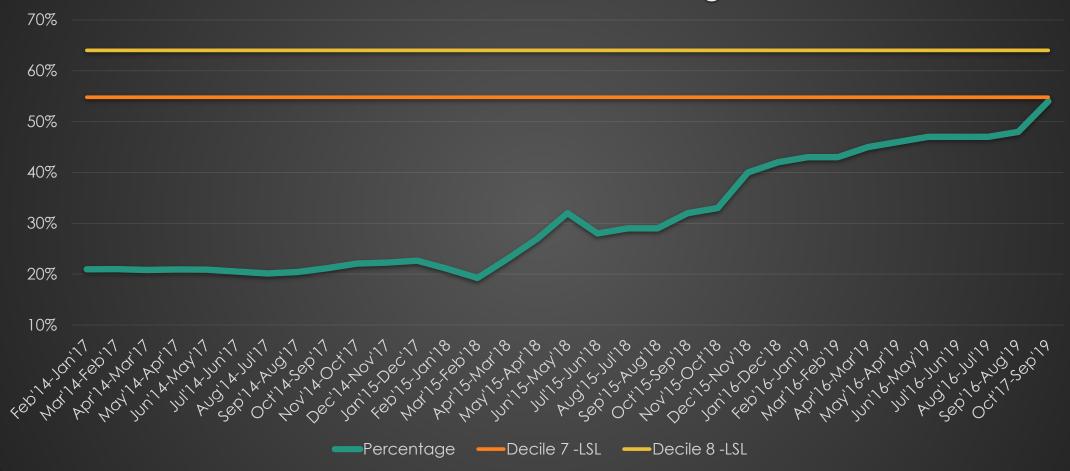
COPD Spirometry Evaluation



DALE'S STORY

COLORECTAL CANCER SCREENING

Colon Cancer Screening



BARNEY- THE MAILER CAUGHT HIS EYE!

GET YOUR REAR

Henderson Health Care 🖉 March 5 · 🔇

Did you know? 🤔

Overall, the lifetime risk of developing colorectal cancer is: about 1 in 22 for men and 1 in 24 for women.

Don't be the one. Schedule your colonoscopy today for a chance to win a weekend getaway!

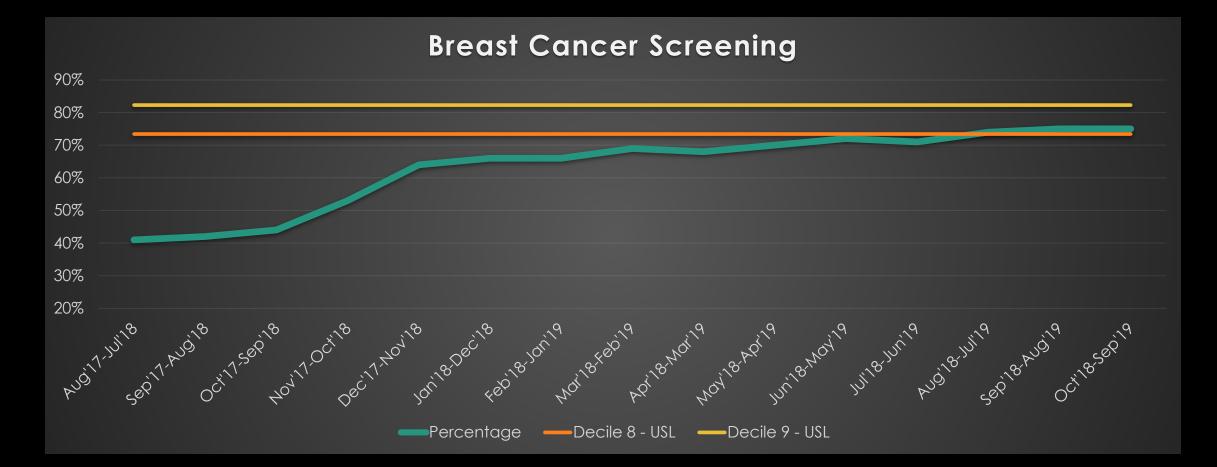
Call HHC at (402) 723-4512 or Sutton Family Practice at (402) 773-2130

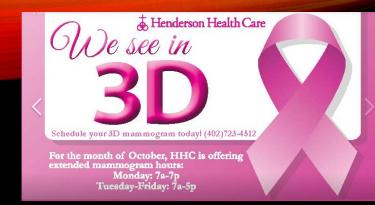
COLORECTAL CANCER SCREENING





BREAST CANCER SCREENING





BREAST CANCER SCREENING

...





It's October and we are celebrating Breast Cancer Awareness Month by offering mammograms until 7:30pm on Mondays! Schedule your screening today! It could save your life! https://www.hendersonhealthcare.org/mammo-mondays/



Mammo Mondays in October | Henderson Health Care Services the puise At the heart of your health.

3D Mammography is at Henderson Health Care New technology offers more accurate results

Breast cancer affects 1 in 8 women in the United States, however the survival rate is 98% when the cancer is caught early and treatment is received. New digital 3D technology make earlier diagnosis and treatment possible.

In an effort to provide the best imaging, Henderson Health Care has installed Selenia Dimensions 3D MammographyTM with CVIewTM software. This new technology produces clearer images with enhanced details which gives a more accurate view of the breast tissue.

Digital 3D Mammography has been proven to detect breast cancer sooner, provide more accurate results and reduce unnecessary callbacks.

Henderson Health Care employs two radiologic technologists who are certified in mammography. Corrine Friesen and Marilee Chervinka both received their mammography certification from The American Registry of Radiologic Technologists.

It is recommended women receive annual mammograms beginning at age 40. If you're at high risk, have a strong family history, or have had radiation treatment to the chest in the past, it's recommeded you start having annual mammograms at a younger age (often around age 30).



Call Henderson Health Care at (402) 723-4512 to schedule your breast cancer screening with one of our Certified Mammography Technologists.





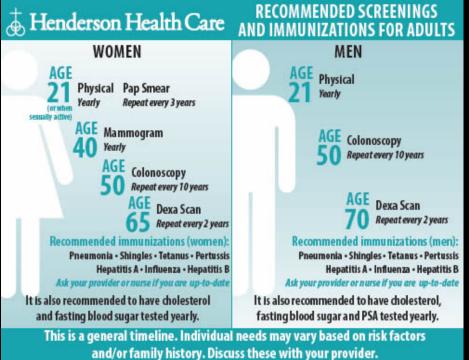
Fall 2018

Corrine Friesen & Marilee Chervinka Certified Mammography Technologists

LORI'S STORY

HEALTH PROMOTIONS/SCREENINGS





Featuring for weight loss TWO OPTIONS THIS YEAR! 18 WEEK COURSE Classes every Monday January 14 through May 20, 2019 Cost: \$99 TYB LIMITED Attend classes on Jan. 14th, Feb. 25th, April 15th, & May 20th Season 3 Contestant (Great option for TYB veterans in need of accountability) Cost: \$50 Classes will be held at 6 p.m. Final weigh-ins for both options on Fach class Tuesday, May 28th. udes a priv eigh-in with the + Henderson ± Sutton HHC Registered Health Care & Family Practice Dietitian Join us on January 14th to sign up. Marty Wolff will speak at 6 p.m. Inital weights and measurements will be taken starting at 5:45 p.m. and continue after Marty's presentation. Classes will be held at Mennonite Brethren Church 1201 11th Street Henderson, NE Sustants? Contact Ashley Freeman, RD, LMNT at 402-723-4008 or afreeman@hendersonhealth.org

Back By Popular Demand

FINANCIAL IMPACT

DEXA SCAN

Year	Count	Revenue	Year
2017	96	\$40,017	2017
2018	163	\$70,559	2018
2019	225	\$110,137	2019
	2017 2018	2017 96 2018 163	2017 96 \$40,017 2018 163 \$70,559

COLONOSCOPY

Count

66

72

97

Revenue

\$155,072

\$166,171

\$222,226

MAMMOGRAM

Year	Count	Revenue
2017	136	\$34,003
2018	319	\$93,116
2019	738	\$166,121

OUR LESSONS AND TAKEAWAYS

- Evaluate our data resource tool
- Determine our baselines so we can measure improvement
- Set goals and develop action plans
- Educate ourselves and team members
- Be creative, capitalize on each team member's strength, knowledge, and resources
- Embrace change
- Celebrate and promote our success

BOTTOM LINE ... WE ARE SAVING LIVES!



QUESTIONS?

Darcy Ost <u>dost@hendersonhealth.org</u> Cheryl Brown

cbrown@hendersonhealth.org